2010-2011 GMT Reports for District (or Undistricted) District 321C1

120

80

40

0

-40

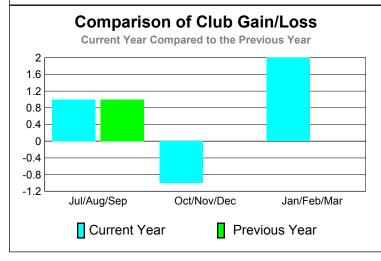
Jul/Aug/Sep

Current Year

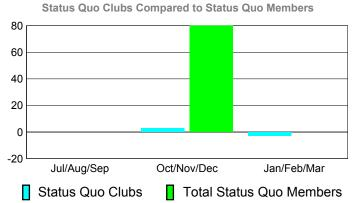


	<u>Club</u> Results 2010-2011				<u>Clubs</u> 2009-2010
	New	Actual	2 10 10.01	Gain/	Gain/
7.7	Club	New	Dropped	Loss of	Loss of
Month	<u>Goal</u>	<u>Clubs</u>	<u>Clubs</u>	<u>Clubs</u>	<u>Clubs</u>
Jul/Aug/Sep	3	1	0	1	1
Oct/Nov/Dec	3	1	-2	-1	0
Jan/Feb/Mar	2	3	-1	2	0
Totals	8	5	-3	2	1

Club Results 2010-2011 Goal, New, Dropped, Gain/Loss 2 Jul/Aug/Sep Oct/Nov/Dec Jan/Feb/Mar Goal Actual Dropped Gain Loss

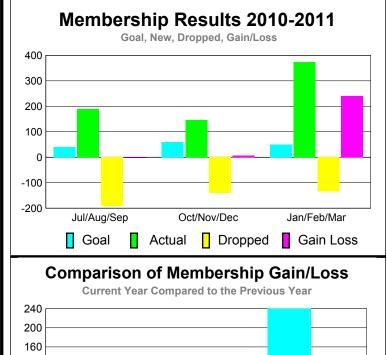


YTD Status Quo Clubs 2010-2011



Membership Results <u>Membership</u> 2010-2011 2009-2010 Gain/ Net **Actual** Actual Gain/ Memb New Dropped Loss of Loss of Month Goal Memb **Memb** Memb Memb Jul/Aug/Sep 40 190 -192 -2 -36 Oct/Nov/Dec -141 60 147 6 -14 Jan/Feb/Mar 50 374 -134 240 92 Totals 150 <u>711</u> -467 244 42

MEMBERSHIP



Gender Comparison 2010-2011

Oct/Nov/Dec

Jan/Feb/Mar

Previous Year

